ʿAutomatic Sprinkler

DATA SHEET #SPS503

MEDIUM ANGLE "AUTO-SPRAY NOZZLES

Model

• Type MA: 90° Pattern "Auto-Spray" Medium Angle Nozzle, Full Cone, High Velocity, Directional.

Approvals

 U.L. Listed, ULC Listed, FM Approved, MEA Accepted, No. 192-98-E.

To Specify

• Furnish and install "Automatic" Sprinkler Brand "Auto-Spray" Medium Angle Nozzle.

Design Features

"AUTO-SPRAY" is the most efficient method of applying water on fires involving flammable liquids or solids that are violent and stubborn to extinguish. Ordinary methods of fire protection are not effective. The "AUTO-SPRAY" NOZZLES provide a high velocity directional spray. It is designed to impart sufficient velocity to the water spray to prevent dissipation of discharge before it reaches the surface to be protected. Interior spiral deflectors and a center jet break the water into a directional full cone spray.

"AUTO-SPRAY" NOZZLES are the high velocity solid cone type, and are designed primarily for use with delugetype systems operated by separate detection, such as, rate-of-rise detection, vapor, smoke, electronic or photoelectric detection units. They do not employ a fusible link arrangement.

Medium Angle type "AUTO-SPRAY" NOZZLES produce a conical pattern 90° in diameter and are available in eight orifice sizes. These nozzles are available for 1" and 1-1/4" pipe connections.

Possible objectives of an "AUTO-SPRAY" system as per NFPA #15 are:

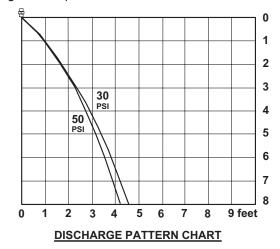
- a). Extinguishment of fire.
- b). Control of burning.
- c.) Exposure protection.
- d.) Prevention of fire.

"AUTO-SPRAY" is designed to satisfy these objectives by producing a coherent, uniform pattern which can be aimed at the specific area to be protected.



"AUTO-SPRAY" NOZZLES have relatively large water ways which make clogging from foreign material unlikely. It is therefore not necessary to remove and clean each nozzle after operation. A self-cleaning "AUTO-SPRAY" strainer is normally installed in the water supply line to prevent any foreign material from entering the system.

The internal construction of the "AUTO-SPRAY" NOZZLE is such that a stream of water entering the nozzle is split into two segments. The first segment is directed by turbine vanes at the second segment, which flows straight through the nozzle in such a way that a controlled turbulence is produced at the orifice and breaks up the stream. The arrangment and number of these internal vanes produces the great variety of available patters, and also atomizes the water spray so that uniform discharge throughout the pattern can be achieved.

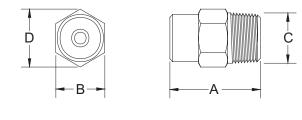


"AUTO-SPRAY" NOZZLES SUBMITTAL SHEET

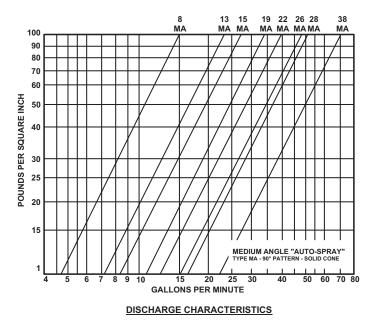
MEDIUM ANGLE "AUTO-SPRAY" NOZZLE - TYPE MA - 90° PATTERN

Medium Angle type nozzles produce a conical pattern 90° in diameter and are available in eight orifice sizes. These nozzles are available for 1" and 1-1/4" pipe connections.

	Pipe Orifice Flow Rate in gpm for given psi												
Nozzle No.	Conn. (Male)	K Factor	10	15	20	30	40	50	60	70	80	90	100
8 MA	1"	1.5	4.7	5.6	6.7	8.2	9.5	10.6	11.6	12.5	13.4	14.2	15.0
13 MA	1"	2.3	7.3	8.9	10.3	12.6	14.5	16.3	17.6	19.2	20.6	21.8	23.0
15 MA	1"	2.7	8.5	10.5	12.1	14.8	17.1	19.1	20.9	22.6	24.1	25.6	27.0
19 MA	1"	3.4	10.8	13.2	15.2	18.6	21.5	24.0	26.3	28.4	30.4	32.3	34.0
22 MA	1"	4.0	12.6	15.5	17.9	21.9	25.3	28.3	31.0	33.5	35.8	37.9	40.0
26 MA	1-1/4"	4.8	15.2	18.6	21.5	26.3	30.4	33.9	37.2	40.2	42.9	45.5	48.0
28 MA	1-1/4"	5.1	16.1	19.8	22.8	27.9	32.3	36.1	39.5	42.7	45.6	48.4	51.0
38 MA	1-1/4"	7.0	22.1	27.1	31.3	38.3	44.3	49.5	54.2	58.6	62.6	66.4	70.0



Physical Characteristics								
Nozzle	Dimensions							
Number	Α	В	c	D				
8 MA	2-1/16"	1-5/16"	1"	1-17/32"				
13 MA	2-1/16"	1-5/16"	1"	1-17/32"				
15 MA	2-1/16"	1-5/16"	1"	1-17/32"				
19 MA	2-1/16"	1-5/16"	1"	1-17/32"				
22 MA	2-1/16"	1-5/16"	1"	1-17/32"				
26 MA	2-1/2"	1-11/16"	1-1/4"	1-15/16"				
28 MA	2-1/2"	1-11/16"	1-1/4"	1-15/16"				
38 MA	2-1/2"	1-11/16"	1-1/4"	1-15/16"				



Ordering Information and Discharge Characteristics

Nozzle Number	Туре	Pipe Conn. Male	Angle of Pattern	Part No.	Order (Check One)
8 MA	Medium Angle	1"	90°	1415058	
13 MA	Medium Angle	1"	90°	1415059	
15 MA	Medium Angle	1"	90°	1415060	
19 MA	Medium Angle	1"	90°	1415061	
22 MA	Medium Angle	1"	90°	1415062	
26 MA	Medium Angle	1-1/4"	90°	1415066	
28 MA	Medium Angle	1-1/4"	90°	1415067	
38 MA	Medium Angle	1-1/4"	90°	1415068	

This information is only a general guideline. The company reserves the right to change any portion of this information without notice. Terms and conditions of sale apply and are available on request.

06/02 Rev A Printed in USA SPS503.QXD